

## Introduction

The *Convention of 29 May 1993 on Protection of Children and Co-operation in Respect of Intercountry Adoption* (1993 Adoption Convention) provides for the collection and exchange of statistics on intercountry adoption as a means to promote co-operation amongst Central Authorities, verify that safeguards are met, and facilitate the provision of post-adoption services. Access to these statistics allows stakeholders to monitor the operation of the Convention, develop policy, and identify good practice in intercountry adoption.

HCCH Guide to Good Practice No 1 recognises the utility of statistics in measuring the effective implementation of the 1993 Adoption Convention (para. 189). In particular, when analysed alongside economic and demographic data, statistics can help stakeholders understand the fundamental nature of intercountry adoption and monitor its geographic and temporal trends.

The last meetings of the Special Commission (SC) have also underlined the importance for States Parties to submit general statistics on an annual basis to the Permanent Bureau using its standard forms (Rec. No 9 of the 2005 SC, Rec. No 30 of the 2010 SC and Rec. No 49 of the 2015 SC). Therefore, the Permanent Bureau would be very thankful if States, insofar as they have not already done so, could complete the updated standard forms for each year, from 2000 to the present year (States do not need to resubmit statistics that have previously been furnished). The forms are also available on the HCCH website at < www.hcch.net > under "Adoption Section" then "Statistics".

States are encouraged to submit completed forms by e-mail to < secretariat@hcch.net >.

				Annual ado	option statis State: Year:		eiving State				
State of origin	Total number of completed adoptions [1]			Age and	Number of adoptions of special needs	Number of i					
Ŭ		<1		1 to 4		5 to 9		>10		children [3]	adoptic
		М	F	м	F	М	F	М	F	[0]	
India	1				1						
Total number of intercountry adoptions	1				1						
Total number of domestic adoptions					0						
Total number of adoptions	1				1						

Note [2]: If your national statistics are compiled according to other age groups, please indicate accordingly e.g. if you only count the number of children under 5, you should combine the two columns here that refer to children under 1 year old and between 1 and 4 years old. Note [3]: Children with special needs are those who may be suffering from a behaviour disorder or trauma, physically or mentally disabled, older children (usually above 7 years of age), or part of a sibling group.

Note [4]: Intra-family adoptions include step-parent adoptions. If possible, please indicate separately in this column the number of intra-family adoptions that are step-parent adoptions. If your national statistics do not distinguish adoptions by relatives, please state "n/a". Note [5]: Please add as many States as required.

of intra-family otions [4]	

				Annual ad	option stati State: Year:		eiving State				
State of origin	Total number of completed adoptions [1]			Age and	Number of adoptions of special needs	Number of i					
		<1		1 to 4		5 to 9		>10		children [3]	adoptic
		М	F	м	F	м	F	М	F		
India	1				1						
Total number of intercountry adoptions	1				1						
Total number of domestic adoptions					0						
Total number of adoptions	1				1						

Note [2]: If your national statistics are compiled according to other age groups, please indicate accordingly e.g. if you only count the number of children under 5, you should combine the two columns here that refer to children under 1 year old and between 1 and 4 years old. Note [3]: Children with special needs are those who may be suffering from a behaviour disorder or trauma, physically or mentally disabled, older children (usually above 7 years of age), or part of a sibling group.

Note [4]: Intra-family adoptions include step-parent adoptions. If possible, please indicate separately in this column the number of intra-family adoptions that are step-parent adoptions. If your national statistics do not distinguish adoptions by relatives, please state "n/a". Note [5]: Please add as many States as required.

of intra-family otions [4]	

				Annual add	option statis State: Year:		eiving State				
State of origin	Total number of completed adoptions [1]			Age and	Number of adoptions of special needs	Number of i					
		<1		1 to 4		5 to 9		>10		children [3]	adoptic
		м	F	М	F	м	F	М	F		
India	0										
Total number of intercountry adoptions	0										
Total number of domestic adoptions											
Total number of adoptions	0										

Note [2]: If your national statistics are compiled according to other age groups, please indicate accordingly e.g. if you only count the number of children under 5, you should combine the two columns here that refer to children under 1 year old and between 1 and 4 years old. Note [3]: Children with special needs are those who may be suffering from a behaviour disorder or trauma, physically or mentally disabled, older children (usually above 7 years of age), or part of a sibling group.

Note [4]: Intra-family adoptions include step-parent adoptions. If possible, please indicate separately in this column the number of intra-family adoptions that are step-parent adoptions. If your national statistics do not distinguish adoptions by relatives, please state "n/a". Note [5]: Please add as many States as required.

of intra-family otions [4]	

				Annual ado	<b>ption stati</b> s State: Year:		eiving State				
State of origin	Total number of completed			Age and	Number of adoptions of special needs	Number of i					
	adoptions [1]	<1		1 to 4		5 to 9		>10		children [3]	adoptio
		м	F	м	F	м	F	м	F		
Total number of intercountry adoptions	0										
Total number of domestic adoptions											
Total number of adoptions	0										

Note [2]: If your national statistics are compiled according to other age groups, please indicate accordingly e.g. if you only count the number of children under 5, you should combine the two columns here that refer to children under 1 year old and between 1 and 4 years old. Note [3]: Children with special needs are those who may be suffering from a behaviour disorder or trauma, physically or mentally disabled, older children (usually above 7 years of age), or part of a sibling group. Note [4]: Intra-family adoptions include step-parent adoptions. If possible, please indicate separately in this column the number of intra-family adoptions that are step-parent adoptions. If your national statistics do not distinguish adoptions by relatives, please state "n/a". Note [5]: Please add as many States as required

of intra-family otions [4]

				Annual ado	option statis State: Year:		eiving State				
State of origin	Total number of completed			Number of adoptions of special needs	Number of in						
-	adoptions [1]	<1		1 to 4		5 to 9		>10		children [3]	adoptio
		м	F	м	F	м	F	м	F		
Total number of intercountry adoptions	0										
Total number of domestic adoptions											
Total number of adoptions	0										

Note [2]: If your national statistics are compiled according to other age groups, please indicate accordingly e.g. if you only count the number of children under 5, you should combine the two columns here that refer to children under 1 year old and between 1 and 4 years old. Note [3]: Children with special needs are those who may be suffering from a behaviour disorder or trauma, physically or mentally disabled, older children (usually above 7 years of age), or part of a sibling group. Note [4]: Intra-family adoptions include step-parent adoptions. If possible, please indicate separately in this column the number of intra-family adoptions that are step-parent adoptions. If your national statistics do not distinguish adoptions by relatives, please state "n/a". Note [5]: Please add as many States as required.

of intra-family otions [4]

				Annual ado	option statis State: Year:		eiving State				
State of origin	Total number of completed			Age and	Number of adoptions of special needs	Number of in					
-	adoptions [1]	<1		1 to 4		5 to 9		>10		children [3]	adoptio
		м	F	м	F	м	F	м	F		
Total number of intercountry adoptions	0										
Total number of domestic adoptions											
Total number of adoptions	0										

Note [2]: If your national statistics are compiled according to other age groups, please indicate accordingly e.g. if you only count the number of children under 5, you should combine the two columns here that refer to children under 1 year old and between 1 and 4 years old. Note [3]: Children with special needs are those who may be suffering from a behaviour disorder or trauma, physically or mentally disabled, older children (usually above 7 years of age), or part of a sibling group. Note [4]: Intra-family adoptions include step-parent adoptions. If possible, please indicate separately in this column the number of intra-family adoptions that are step-parent adoptions. If your national statistics do not distinguish adoptions by relatives, please state "n/a". Note [5]: Please add as many States as required.

of intra-family otions [4]

				Annual ad	option stati State: Year:		eiving State				
State of origin	Total number of completed			Age and		Number of adoptions of special needs	Number of i				
	adoptions [1]	<1		1	1 to 4		5 to 9		10	children [3]	adoptio
		М	F	м	F	м	F	м	F		
Thailand	2				2					1	
Total number of intercountry adoptions	2				2					1	
Total number of domestic adoptions					0						
Total number of adoptions	2				2					1	

Note [2]: If your national statistics are compiled according to other age groups, please indicate accordingly e.g. if you only count the number of children under 5, you should combine the two columns here that refer to children under 1 year old and between 1 and 4 years old. Note [3]: Children with special needs are those who may be suffering from a behaviour disorder or trauma, physically or mentally disabled, older children (usually above 7 years of age), or part of a sibling group. Note [4]: Intra-family adoptions include step-parent adoptions. If possible, please indicate separately in this column the number of intra-family adoptions that are step-parent adoptions. If your national statistics do not distinguish adoptions by relatives, please state "n/a".

Note [4]: Intra-family adoptions include step-parent adoptions. If possible, please indicate separately in this column the number of intra-family adoptions that are step-parent adoptions. If your national statistics do not dist Note [5]: Please add as many States as required.

of intra-family otions [4]	

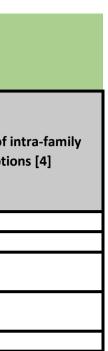
				Annual ado	<b>ption stati</b> s State: Year:		eiving State				
State of origin	Total number of completed			Age and	gender of	child at add	ption [2]			Number of adoptions of special needs	Number of i
	adoptions [1]	<1		1 t	o 4	5 t	:o 9	>	10	children [3]	adopti
		м	F	м	F	м	F	м	F		
Total number of intercountry adoptions	0										
Total number of domestic adoptions											
Total number of adoptions	0										

Note [2]: If your national statistics are compiled according to other age groups, please indicate accordingly e.g. if you only count the number of children under 5, you should combine the two columns here that refer to children under 1 year old and between 1 and 4 years old. Note [3]: Children with special needs are those who may be suffering from a behaviour disorder or trauma, physically or mentally disabled, older children (usually above 7 years of age), or part of a sibling group. Note [4]: Intra-family adoptions include step-parent adoptions. If possible, please indicate separately in this column the number of intra-family adoptions that are step-parent adoptions. If your national statistics do not distinguish adoptions by relatives, please state "n/a". Note [5]: Please add as many States as required.

of intra-family otions [4]

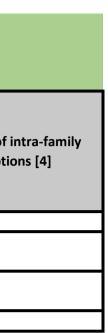
				Annual ad	<b>option stati</b> State: Year:	stics for rec China (Hor 2015	-				
State of origin	Total number of completed			Age and	l gender of	child at ado	ption [2]			Number of adoptions of special needs	Number of ii
	adoptions [1]		<1		1 to 4		5 to 9		10	children [3]	adoptio
		М	F	м	F	м	F	м	F		
India	1		1								
Thailand	1				1						
Total number of intercountry adoptions	2										
Total number of domestic adoptions											
Total number of adoptions	2		1		1						

Note [2]: If your national statistics are compiled according to other age groups, please indicate accordingly e.g. if you only count the number of children under 5, you should combine the two columns here that refer to children under 1 year old and between 1 and 4 years old. Note [3]: Children with special needs are those who may be suffering from a behaviour disorder or trauma, physically or mentally disabled, older children (usually above 7 years of age), or part of a sibling group.




				Annual ade	option stati State: Year:		<b>eving State</b> ng Kong SAR				
State of origin	Total number of completed			Age and	gender of	child at ado	ption [2]			Number of adoptions of special needs	Number of i
	adoptions [1]	<1		1 to 4		5 to 9		>	10	children [3]	adopti
		М	F	М	F	М	F	М	F		
India	2		2								
Total number of intercountry adoptions	2										
Total number of domestic adoptions											
Total number of adoptions	2		2								

Note [2]: If your national statistics are compiled according to other age groups, please indicate accordingly e.g. if you only count the number of children under 5, you should combine the two columns here that refer to children under 1 year old and between 1 and 4 years old. Note [3]: Children with special needs are those who may be suffering from a behaviour disorder or trauma, physically or mentally disabled, older children (usually above 7 years of age), or part of a sibling group.




				Annual ad	<b>option stati</b> State: Year:		<b>ceving State</b> ng Kong SAF				
State of origin	Total number of completed			Age and	l gender of	child at add	option [2]			Number of adoptions of special needs	Number of in
	adoptions [1]		<1	1	1 to 4		5 to 9		10	children [3]	adoptio
		м	F	м	F	М	F	м	F		
India	1				1						
Thailand	2						2			2	
Total number of intercountry adoptions	3				1		2			2	
Total number of domestic adoptions											
Total number of adoptions	3				1		2			2	

Note [2]: If your national statistics are compiled according to other age groups, please indicate accordingly e.g. if you only count the number of children under 5, you should combine the two columns here that refer to children under 1 year old and between 1 and 4 years old. Note [3]: Children with special needs are those who may be suffering from a behaviour disorder or trauma, physically or mentally disabled, older children (usually above 7 years of age), or part of a sibling group.




				Annual ad	<b>option stati</b> State: Year:		<b>eving State</b> ng Kong SAR								
State of origin	Total number of		Age and gender of child at adoption [2] Number of adoptions												
State of origin	completed adoptions [1]		<1	1	1 to 4		5 to 9		10	of special needs children [3]	adoptio				
		м	F	М	F	М	F	М	F						
India	3				3					1					
Total number of intercountry adoptions	3	0	0	0	3	0	0	0	0	1					
Total number of domestic adoptions															
Total number of adoptions	3				3					1					

Note [2]: If your national statistics are compiled according to other age groups, please indicate accordingly e.g. if you only count the number of children under 5, you should combine the two columns here that refer to children under 1 year old and between 1 and 4 years old. Note [3]: Children with special needs are those who may be suffering from a behaviour disorder or trauma, physically or mentally disabled, older children (usually above 7 years of age), or part of a sibling group.



				Annual ad	option stati State: Year:		<b>eving State</b> ng Kong SAR							
State of origin	Total number of completed			Age and		Number of adoptions of special needs	Number of i							
Ũ	adoptions [1]	<	<1	11	to 4	5 t	:o 9	>10		children [3]	adoptio			
		М	F	М	F	М	F	М	F					
India	2	1							1					
Total number of intercountry adoptions	2	1	0	0	1	0	0							
Total number of domestic adoptions	0	0	0	0	0	0	0	0	0	0	0			
Total number of adoptions	2	2	0 0 0 0 0 0 0 2 0 0											

Note [2]: If your national statistics are compiled according to other age groups, please indicate accordingly e.g. if you only count the number of children under 5, you should combine the two columns here that refer to children under 1 year old and between 1 and 4 years old. Note [3]: Children with special needs are those who may be suffering from a behaviour disorder or trauma, physically or mentally disabled, older children (usually above 7 years of age), or part of a sibling group.



	Annual adoption statistics for receving States   State: China (Hong Kong SAR)   Year: 2020													
State of origin	Total number of completed			Age and	d gender of o		Number of adoptions of special	-						
	adoptions [1]	<	:1	1 t	o 4	5 t	:0 9		10	needs children [3]	adoptions [4]			
		М	F	м	F	М	F	М	F					
India	1				1									
Total number of intercountry adoptions	1	0	0	0	1	0	0	0	0	0	0			
Total number of domestic adoptions	0	0	0	0	0	0	0	0	0	0	0			
Total number of adoptions	1	0	0	0	1	0	0	0	0	0	0			

Note [2]: If your national statistics are compiled according to other age groups, please indicate accordingly e.g. if you only count the number of children under 5, you should combine the two columns here that refer to children under 1 year old and between 1 and 4 years old. Note [3]: Children with special needs are those who may be suffering from a behaviour disorder or trauma, physically or mentally disabled, older children (usually above 7 years of age), or part of a sibling group.

				A	<b>nnual adopt</b> State: Year:	ion statistics China (Hong 2021	-	States			
	Total number of		4		d gender of o	-			10	Number of adoptions of	Number of intra-
State of origin [5]	completed adoptions [1]	M	1 F	M	o 4 F	M	o 9 F	M	LO F	special needs children [3]	
India	1		1								
Total number of intercountry adoptions	1	0	1	0	0	0	0	0	0	0	0
Total number of domestic adoptions	0	0	0	0	0	0	0	0	0	0	0
Total number of adoptions	1	0	1	0	0	0	0	0	0	0	0

Note [2]: If your national statistics are compiled according to other age groups, please indicate accordingly e.g. if you only count the number of children under 5, you should combine the two columns here that refer to children under 1 year old and between 1 and 4 years old. Note [3]: Children with special needs are those who may be suffering from a behaviour disorder or trauma, physically or mentally disabled, older children (usually above 7 years of age), or part of a sibling group.

						l adoption sta China (Hong 20		ceving State	S		
State of origin [5]	Total number of completed		1	_	d gender of o o 4	child at adop 5 t	tion [2] o 9	>1	LO	Number of adoptions of	Number of intra-family
	adoptions [1]	М	- F	M	F	M	F	М	F	special needs children [3]	adoptions [4]
India	1	0	0	0	1	0	0	0	0	1	0
Total number of intercountry adoptions	0	0	0	0	0	0	0	0	0	0	0
Total number of domestic adoptions	0	0	0	0	0	0	0	0	0	0	0
Total number of adoptions	1	0	0	0	1	0	0	0	0	1	0

Note [2]: If your national statistics are compiled according to other age groups, please indicate accordingly e.g. if you only count the number of children under 5, you should combine the two columns here that refer to children under 1 year old and between 1 and 4 years old Note [3]: Children with special needs are those who may be suffering from a behaviour disorder or trauma, physically or mentally disabled, older children (usually above 7 years of age), or part of a sibling group.

Note [4]: Intra-family adoptions include step-parent adoptions. If possible, please indicate separately in this column the number of intra-family adoptions that are step-parent adoptions. If your national statistics do not distinguish adoptions by relatives, please state "n/a". Note [5]: Please add as many States as required.

`